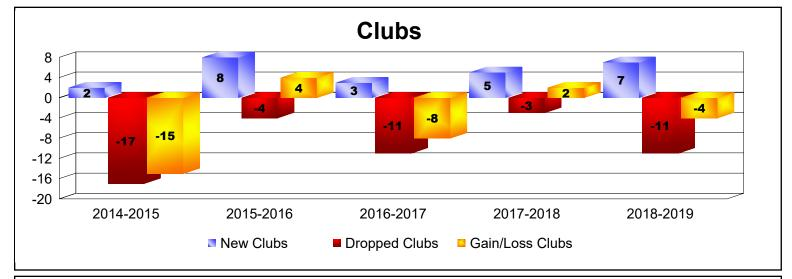
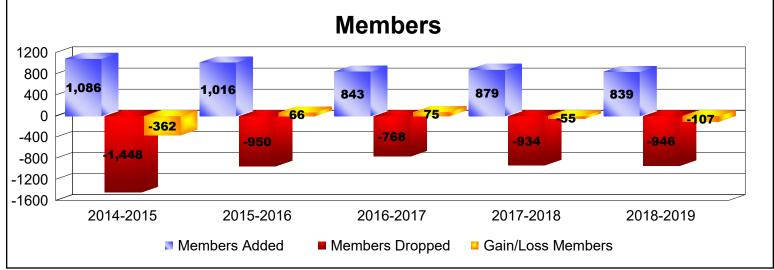
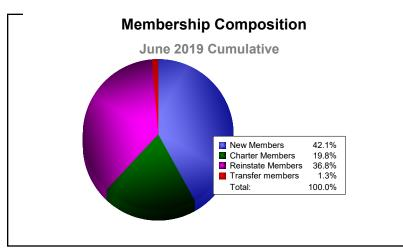
District 321 F

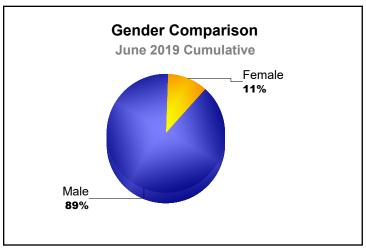
As of June 2019 Cumulative

Year	New Clubs	Dropped Clubs	Gain/ Loss Clubs	New Members	Charter Members	Reinstate Members	Transfer Members	Total Member Added	Total Members Dropped	Gain/ Loss Members
2014-2015	2	-17	-15	442	197	430	17	1086	-1448	-362
2015-2016	8	-4	4	489	260	244	23	1016	-950	66
2016-2017	3	-11	-8	629	106	92	16	843	-768	75
2017-2018	5	-3	2	636	145	87	11	879	-934	-55
2018-2019	7	-11	-4	353	166	309	11	839	-946	-107
Average	5	-9	-4	510	175	232	16	933	-1009	-77









MBR0065 Page 1 of 1 10/23/2019 1:29:18PM